Determining Eligibility for Open and Closed Enrolled Sites in a Needy Area

Summer Food Service Program Site Eligibility and Meal Chart

Site Type	Eligibility Type	Eligibility Duration	Number & Type of Meals
Open	SED Data	5 years	May serve up to 2
and	Census Block Group	5 years	meals
Restricted Open	Housing Authority	1 year	(not lunch & supper)
	Information		
Closed Enrolled	SED Data	5 years	May serve up to 2
	Census Block Group	5 years	meals
	Income Applications	1 year	(not lunch & supper)
	Categorical	1 year	
	Eligibility*		
Migrant+	Migrant Certification	1 year	May serve up to 3
			meals
Nonresidential Camp+	Income Applications	1 year	May serve up to 3
	Categorical		meals
	Eligibility*		Supper must start
	& a Day Camp Permit		before 7pm and end
			by 8pm
Residential Camp+	Income Applications	1 year	May serve up to 3
	Categorical		meals
	Eligibility*		Supper must start
	& a Residential Camp		before 7pm and end
	Permit		by 8pm

⁺ Camp and Migrant Sites may seek approval to receive NYS reimbursement for serving a fourth meal supplement. The number of fourth meal supplements cannot exceed the number of supper meals claimed.

*Categorical Eligibility- there are two ways children can be classified as categorically eligible

Participation in another comparable Federal assistance program:	Through Documentation that the child is:
Supplemental Nutrition Program (SNAP)	Homeless, runaway, or migrant
Direct Certification (DCMP)	Foster child
Upward Bound	Enrolled in a Federally funded Head Start
	Program
Temporary Assistance for Needy Families	
(TANF)	
Food Distribution Program on Indian	
Reservations (FDPIR)	


To qualify an Open Site or a Closed Enrolled in a Needy Area, you may use the school's **LEA Code** from the Area Eligible School Data for Qualifying Open and Closed Enrolled Sites in a Needy Area List or obtain the **Census Block Code** from the Site Expansion and Capacity Builder.

Determining Eligibility Using SED Data

 Go to the Child Nutrition Knowledge Center under Determining Eligibility and Site Type and click on '2023 SFSP Eligibility List to Qualify Open and Closed Enrolled Sites' or follow the links above.

Determining Eligibility and Site Type

- 2023 SFSP Eligibility List to Qualify Open and Closed Enrolled Sites
- Site Eligibility and Meal Chart 丞
- 2023 SFSP Parent Letter (2/23)
- 2023 SFSP Income Eligibility Form (2/23)
- 2023 SFSP Income Eligibility Guidelines (2/23)
- 2022 SFSP Income Eligibility Guidelines (2/22)
- Re-Issue of Disclosure of Eligibility Information
- 2. Click on your County to see if your school building is listed. 2022-23 SFSP Eligibility List for Open and Closed Enrolled Sites

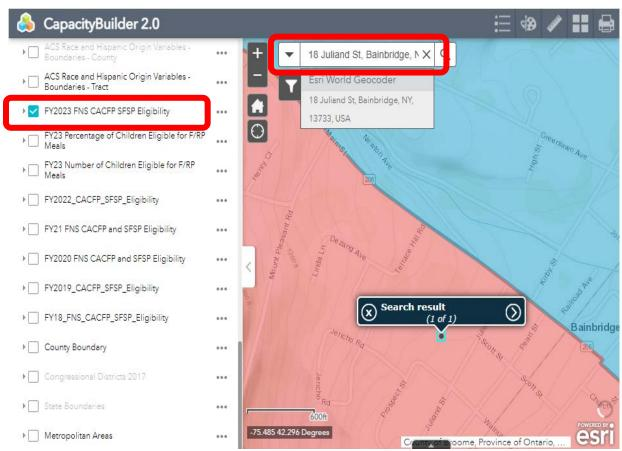


- 3. If the children you plan on feeding attend a school listed under 'RECIPIENT NAME', then you may use the 'RECIPIENT LEA CODE' to qualify your site. The RECIPIENT LEA CODE is the number you will need to enter into CNMS on the ELIGIBILITY screen.
- 4. Please note, this data may also be used to qualify other feeding sites in the geographic area such as parks, pools, and libraries.

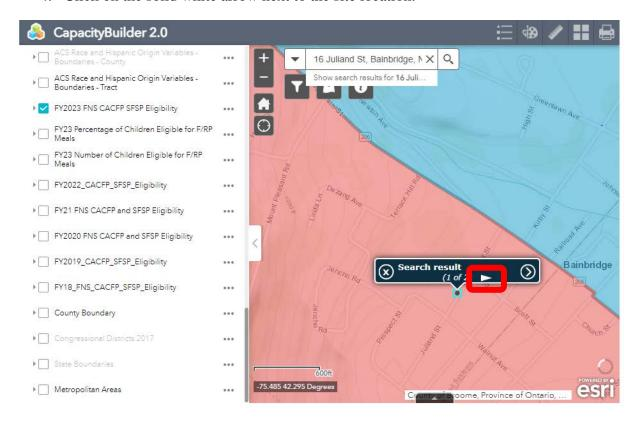
Sponsor County Name	Sponsor LEA Code	Sponsor Name	Recipient LEA Code	Recipient Name
Albany	010100010000	Albany City SD	010100010042	Abrookin Career-Technical Ctr
			010100010034	Albany High School
			010100010023	Albany School Of Humanities
			010100010039	Arbor Hill Elementary School
			010100010018	Delaware Community School
			010100010027	Eagle Point Elementary School
			010100010050	Edmund J O'Neal MS Of Excellence
			010100010029	Giffen Memorial Elementary School
			010100010014	Montessori Magnet School
			010100010045	Myers Middle School
			010100010019	New Scotland Elementary School
			010100010020	North Albany Academy
			010100010043	P J Schuyler Achievement Academy

Derterminig Eligibility Using Census Data

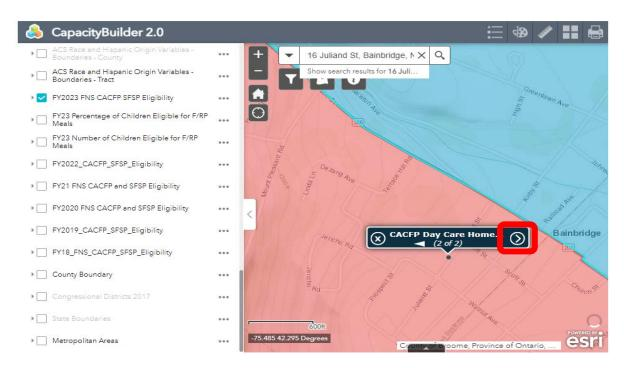
- 1. Navigate to the <u>USDA SFSP Capacity Builder</u> and enter the full address of the SITE location.
- 2. Choose **FY2023 FNS CACFP SFSP Eligibility** from the left side of the screen. Once the box is checked, the map will display the colored overlays to determine of your site qualifies or not.
- 3. If the location of your site is in a pink shaded area, then you may operate an open site or closed enrolled site in a needy area.



4. Click on the solid white arrow next to the site location.



5. The information below will be displayed after clicking the arrow.



6. The GEOID number is the **Census Block Group Number**. This is the information you will need to enter into CNMS to qualify your site.



Entering Eligibility into CNMS

1. Log into CNMS and go to SFSP Profile/Renewal and click on 'Eligibility Due'



- 2. Click on the arrow to see a list of eligibility types. Select the appropriate one for the site.
- 3. If using SED data, enter a LEA Code into the 'Qualifying School LEA Code' field. Use the 12 digit LEA code(s) of the eligible school(s) from which the site will draw its attendance.
- 4. If using Census Data, use the 10 digit 'Block Group Code'.
- 5. Click 'Save'.

